

Installation Instructions

Cab Spoiler 2015-On FORD F-150 Fits all models 983479 / 033580

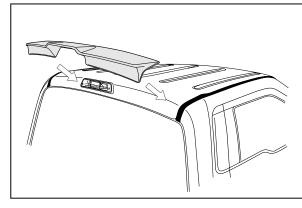
Important: Please read instructions entirely before installing product. Tape on product only no drilling required

Do not drive for four hours after install

Do not use petroleum based solvents or abrasives

Do not install in weather conditions below 60 (°F)

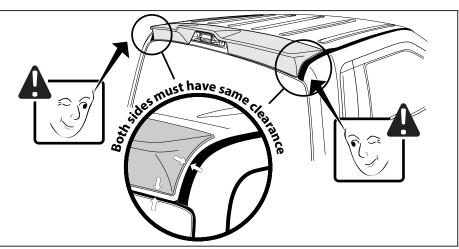
Wash with water, detergent and soft cloth or sponge

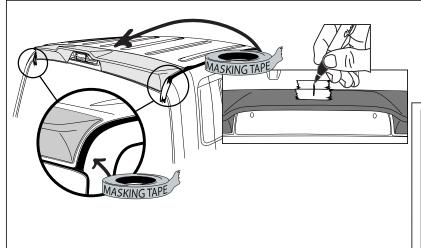


STEP 1: Test fit part on vehicle prior to install. Clean the areas on the roof where the cab spoiler will contact the sheet metal using soap and water. A secondary cleaning of isopropyl alcohol can be used, but is not required.

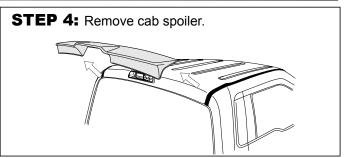


STEP 2: Align cab spoiler centrally on the roof, ensuring equal spacing around the Center High Mount Stop Light and at both ends of the spoiler to the roof weather-strip channel.





STEP 3: Place masking tape on roof aligning the edge of the masking tape to each end on the cab spoiler. Place masking tape centrally on the roof sheet metal and cab spoiler, mark line with a non-permanent pen to assist in positioning.



For Technical Support/Warranty Information please call 800-757-7075



Installation Instructions

Cab Spoiler
2015-On FORD F-150
Fits all models
983479 / 033580

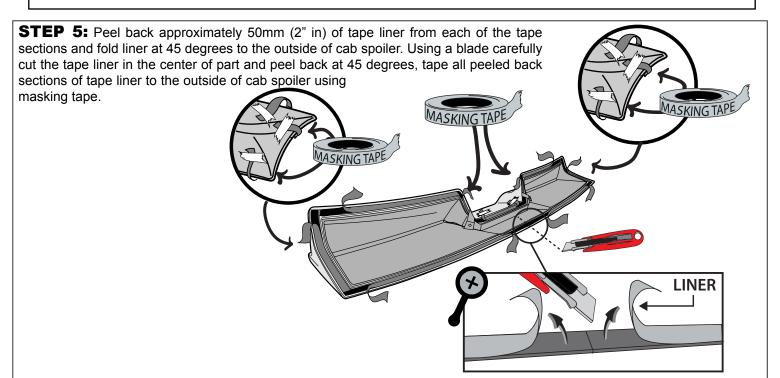
Important: Please read instructions entirely before installing product. Tape on product only no drilling required

Do not drive for four hours after install

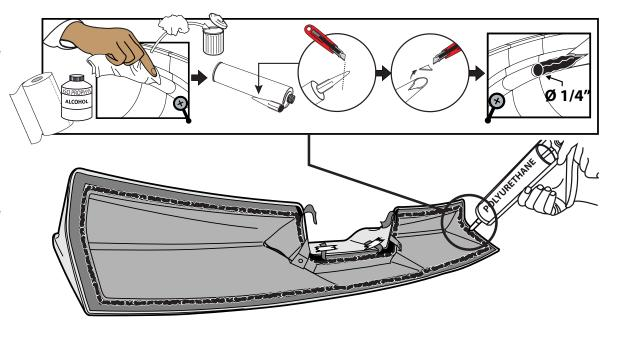
Do not use petroleum based solvents or abrasives

• Do not install in weather conditions below 60 (°F)

Wash with water, detergent and soft cloth or sponge



STEP 6: Clean channel the running along the inside edge part with isopropyl alcohol, wipe dry with a clean cloth. Insert the nozzle to the adhesive tube. Cut the top of nozzle and place in dispensing gun, carefully apply a 1/4" wide bead of the adhesive into the channel along inside edge of the entire part. Ensure adhesive does not come into contact with the tape.



For Technical Support/Warranty Information please call 800-757-7075



Installation Instructions

Cab Spoiler
2015-On FORD F-150
Fits all models
983479 / 033580

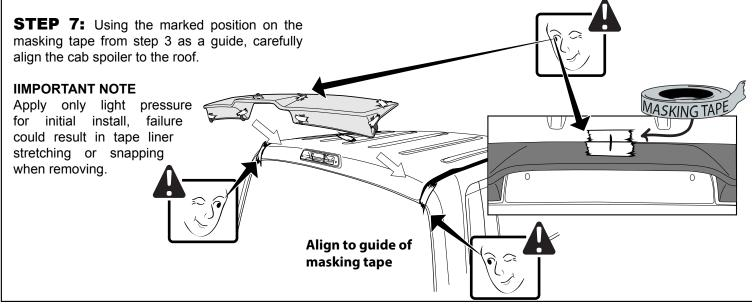
Important: Please read instructions entirely before installing product. Tape on product only no drilling required

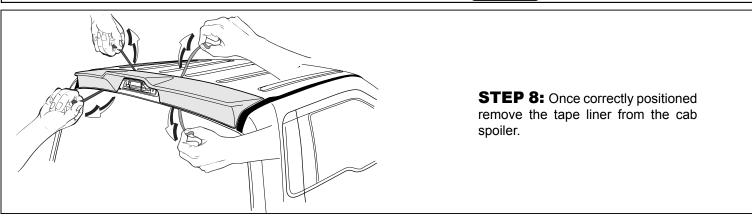
Do not drive for four hours after install

Do not use petroleum based solvents or abrasives

• Do not install in weather conditions below 60 (°F)

Wash with water, detergent and soft cloth or sponge





STEP 9: Press and rub the cab spoiler down along attachment points approximately 5 times with a dry clean cloth, remove masking tape from roof.



For Technical Support/Warranty Information please call 800-757-7075