Intake Kit Installation Instructions: Toyota '99-'04 Tacoma / '99-'02 4Runner V6-3.4L

EFE POWER

P.O. Box 1719 Corona, CA 92878 Support: 877-512-8111 www.aFepower.com

Kit Part #	51/54-11502		Tools Required	Part List:	2 Clamp, #44
			5/16" socket, nut-driver	1 Filter part # 24-35008 (Replacement Filter) or	1 Isolation mount, M6 x 1 x 1
) _{Make:}	Toyota		10mm socket or wrench	Pro Dry S™ # 21-35008	1 Coupler, straight 2.75" x 3.0"
7	,		12mm socket or wrench	1 Intake tube, rotomold 1 Filter housing	1 Hose, vent 1/2" ID x 22" 1 Hose, vent 3/16" ID x 14"
Model	Year	<u>Engine</u>	Ratchet and extension	2 Nut, M6	1 Trim seal small bulb 13"
Tacoma	'99-'04	V6-3.4L	Med flat screwdriver	2 Screw, M4 x .7 x 16	1 Trim seal large bulb 21"
4Runner	'99-'02	V6-3.4L	Pliers	1 Screw, M6 x 1.0 x 12 hex head	1 Brass nipple, 5/16"
- Trialino	00 02	VO 012		2 Screw, M8 x 1.25 x 12 hex head	1 Brass nipple, 3/16"
				3 Washer, wavy 6mm	1 Gasket, MAF
				2 Washer, flat 6mm	2 Nylon spacers
				2 Washer, split lock 8mm 2 Washer, flat 8mm	
				2 Washer, hat offin	




Complete kit



Complete stock intake.




Unplug factory harness from Mass Airflow Sensor



Disconnect 3 hoses from stock intake assembly




Remove stock air box




NOTE: (On 4Runner, disconnect ground wires on inner fender)



Install heat shield using provided hardware and reconnect ground wire to fender if applicable. Install 7/16" trim seal to top of housing.




Remove factory Mass Airflow Sensor from factory air box.



Install MAF sensor to new tube using M4 screws, spacers and gasket provided. Make sure spacers and gasket are between sensor and tube. Install brass nipples to tube and tighen.



provided hose clamps and install intake tube. Use rubber isolation mount between tube bracket and heat shield.



After tube is through housing install 7/16" trim seal to inside of housing hole. Use rubber isolation mount between tube bracket and heat shield. Tighten using M6 hardware provided.



Remove large diameter vent hose still connected to the throttle body and small diameter vacuum hose, retain factory evap hose (closest to heat shield.) Replace removed hoses with hoses in kit and connect all hoses to intake tube; clamps are not necessari.



Install filter to intake tube. Re-position clamp and tighten. Do not use oil or grease. Reconnect factory harness to MAF Sensor

