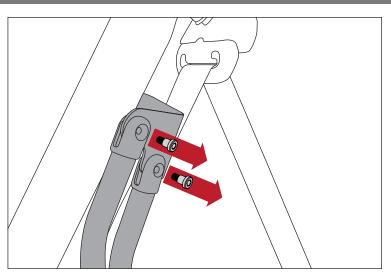
Part # 13550.04

Soft Tonneau Cover, 4 Door

1. **SOFT TOP VEHICLE**: Refer to owner's manual for instructions on lowering factory top. Once open, unscrew shoulder bolts fastening top to sport bar and remove soft top.

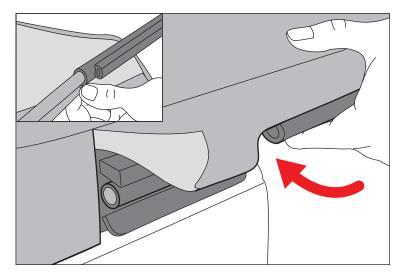
HARD TOP VEHICLE: Refer to owner's manual for instruction on removing factory hard top.



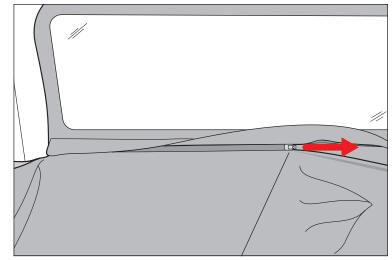
2. Remove tailgate bar from soft top. Insert tailgate bar on tubed strip of tonneau cover and into tailgate mounts on each side of tailgate opening.



If installing with optional Windbreaker (13552.51) proceed to Step 3. If not, skip to Step 4.

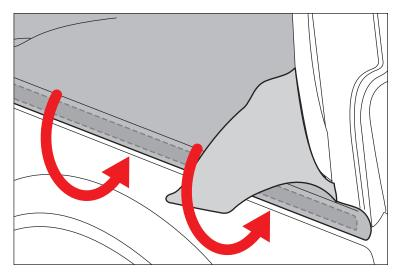


3. Zip Windbreaker to tonneau cover using zipper under flap of Windbreaker. Complete Winbreaker installation before proceeding.

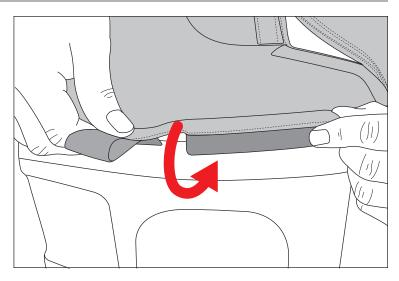


Soft Tonneau Cover, 4 Door

4. Roll plastic strip over edge and into side groove of body tub. Repeat for opposide side.



5. Roll plastic strip over edge and into rear groove of body tub. Repeat for opposide side.



6. Wrap collars around rear sport bar and fasten hook and loop strips together. Repeat for opposite side.

