

TEL: 1-866-XANATOS

# **INSTALLATION INSTRUCTIONS**

## PART # 8DJPCESS-DL 2014-2015 JEEP CHEROKEE REAR BUMPER GUARD DOUBLE LAYER

## **INSTALLATION INSTRUCTION**

#### ITEM NO.: 8DJPCESS-DL

#### DESCRIPTION: DOUBLE LAYER REAR GUARD FOR CHEROKEE 2014-2015

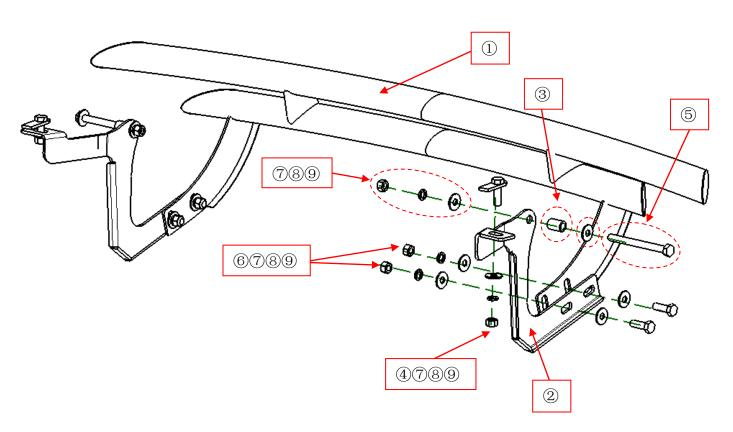
Attention:

- Please read this installation menu before installing this part. Protect your car properly in case there is any scratch might happen.
- You may need to periodically to re-tighten all hardware for safety use after installation.
- Installation pictures are only for your reference, there might be some differences between pictures and real parts but no affection for your fitting.

#### PART LIST

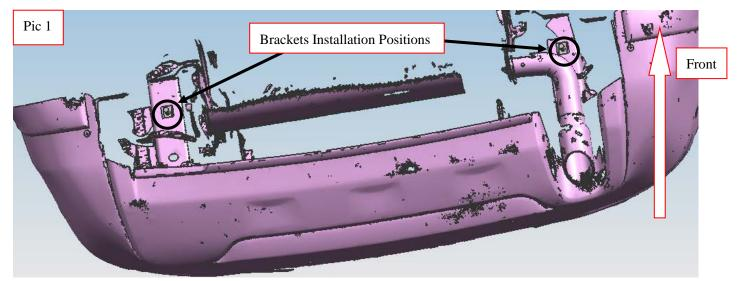
NO.	NAME	QTY	REMARK	NO.	NAME	QTY	REMARK
1	Rear Guard	1		6	Hexagon Bolt	4	M12*35
2	Bracket	2		$\overline{7}$	Large Washer	14	φ12*30*3.0
3	Small Tube	2		8	Spring Washer	8	φ12
4	T Bolt 6-3	2	67*M12*40	9	Hexagon Nut	8	M12
5	Hexagon Bolt	2	M12*130*40-4.8 (half thread)				

## **INSTALLATION PICTURE**

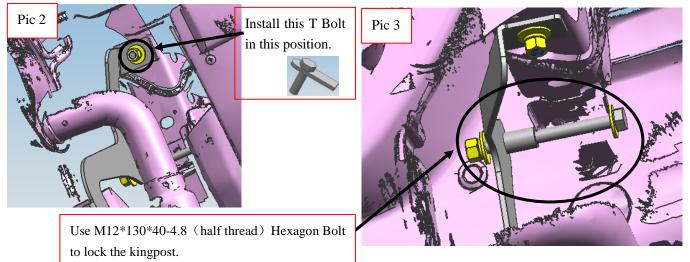


## **INSTALLATION PROCEDURES**

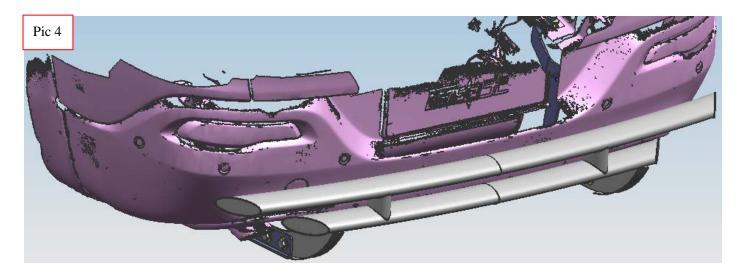
Step 2: Refer to the following Picture to install the left and right bracket.



Note: It is the same way to install both sides' brackets.



Step 3: Install the Rear Guard on the brackets and then adjust them to the proper positions. Step 4: Check if all hardware are installed and then tighten all to complete the installation.



Disclaimer: Caused due to improper installation initiates or some related problem and losses, are beyond our company's quality assurance.