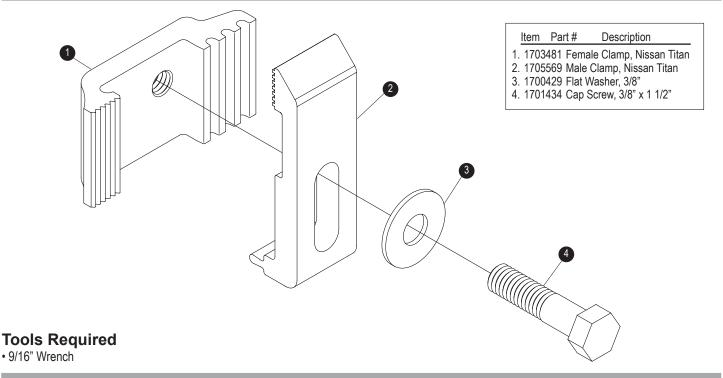
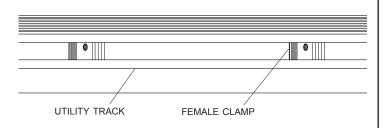
NISSAN TITAN SIDE RAIL INSTALLATION INSTRUCTIONS

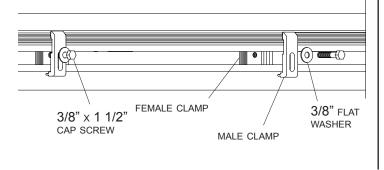


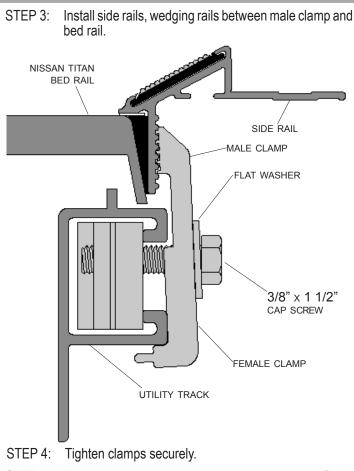


STEP 1: Insert female clamps, three per side, into utility tracks on Nissan bed rails.



STEP 2: Evenly space and fasten male clamps loosely to female clamps with 3/8" x 1 1/2" cap screws.





STEP 5: Follow instructions in your owners manual to finish installing your tonneau cover.